

# TRUDESIGN™ BALL VALVES



Designed and made in New Zealand TRUDESIGN™ Certified Ball Valves are specifically designed for use in marine applications above and below the water line.

- Certified to ISO 9093-2 by the International Marine Certification Institute (IMCI, Belgium) when fitted to TRUDESIGN™ Skin Fittings (Thru Hulls)
- Comply with ABYC H-27 standards when used in conjunction with the TRUDESIGN™ ABYC collar and Skin Fittings (Thru Hulls).
- Certified by Bureau Veritas to ISO 9093-2.

#### FEATURES:

- Manufactured from a glass-reinforced Nylon composite High strength, tough and light weight.
- Immune to corrosion & electrolysis No corrosion or breakages, increased safety.
- Electrically non-conductive. No electrical bonding.
- Suitable for use on all hull types aluminium, steel, wood or FRP.
- The ball and sealing rings utilise a PTFE polymer to ensure a smooth action and minimal fouling of the internal ball.
- The Ball Valve and can be locked in the closed position to comply with toilet waste outlet regulations.
- Large operating range Suitable for all marine conditions from -40°C to +110°C
- Available in both BSP and NPS thread forms
- U.V resistant No degradation from the sun's ultraviolet rays.
- 100% leak tested before leaving factory.

Page 1 of 7



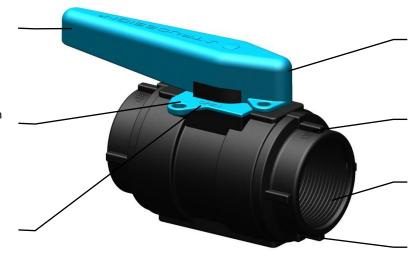


## FEATURES CONTINUED

Large handle for easy operation

Able to be locked for compliance with toilet waste outlet standards

Valve position is marked for easy identification



Brightly coloured handle allows easy viewing of position

Size and thread form is marked on each end of the product

BSP or NPS thread form

Spanner is available for easy and damage free installation

# PART NUMBERS

| Internal |
|----------|
| diameter |

**BSP Thread** 

| 19mm | [3/,"] |
|------|--------|

32mm [11/4"]

52mm [2"]

| Part # | Description              |
|--------|--------------------------|
| 90471  | Ball Valve ½" BSP        |
| 90548  | Ball Valve 1/2" BSP PKG  |
| 90276  | Ball Valve ¾" BSP        |
| 90549  | Ball Valve ¾" BSP PKG    |
| 90242  | Ball Valve 1" BSP        |
| 90550  | Ball Valve 1" BSP PKG    |
| 90240  | Ball Valve 11/4" BSP     |
| 90551  | Ball Valve 11/4" BSP PKG |
| 90235  | Ball Valve 1½" BSP       |
| 90552  | Ball Valve 1½" BSP PKG   |
| 90472  | Ball Valve 2" BSP        |
| 90553  | Ball Valve 2" BSP PKG    |

# NPS Thread

| Part # | Description             |
|--------|-------------------------|
| 90647  | Ball Valve 1/2" NPS     |
| 90659  | Ball Valve 1/2" NPS PKG |
| 90648  | Ball Valve ¾" NPS       |
| 90660  | Ball Valve ¾" NPS PKG   |
| 90649  | Ball Valve 1" NPS       |
| 90661  | Ball Valve 1" NPS PKG   |
| 90650  | Ball Valve 1¼" NPS      |
| 90662  | Ball Valve 1¼" NPS PKG  |
| 90651  | Ball Valve 1½" NPS      |
| 90663  | Ball Valve 1½" NPS PKG  |
| 90652  | Ball Valve 2" NPS       |
| 90664  | Ball Valve 2" NPS PKG   |

<sup>\*</sup> PKG denotes product is packaged in a plastic bag with header card. Other product is packaged loose.

Page 2 of 7





#### WEIGHT

| Internal Diameter | Thread Size    | Weight (g) | Weight (oz) |
|-------------------|----------------|------------|-------------|
| 19mm [¾"]         | 1/2", 3/4", 1" | 300        | 10.6        |
| 32mm [1¼"]        | 1¼", 1½"       | 450        | 15.9        |
| 52mm [2"]         | 2"             | 700        | 24.7        |

#### THREAD SEALING

Ensure the skin fitting (Thru Hull) and ball valve location enables full operation of the valve handle. See also our info sheet on TRUDESIGN™ skin fitting installation. The following sealing methods can be used

- 3M™ Marine Adhesive Sealant Fast Cure 5200. A one-part polyurethane adhesive/sealant. Starts to cure (tack-free) in approximately 2 hours, after which hoses can be attached. Full cure takes 24 hours refer to manufacturer's product literature.
- SIKAFLEX® 291i Marine Sealant. A one-part polyurethane adhesive/sealant. Starts to cure (tack-free) in approx. 2 hours, after which hoses can be attached. Full cure takes 24 hours refer to manufacturer's product literature.
- Bostik® 920 Marine Sealant. A one-part urethane adhesive/sealant. Starts to cure (tack-free) in approx. 2 hours, after which hoses can be attached. Full cure takes 1.5 3 days refer to manufacturer's product literature.
- 3M™ Marine Adhesive Sealant Fast Cure 4200 is approximately half the strength (once cured) of 3M 5200 which allows for eventual disassembly of the ball valve from skin fitting.
- LOCTITE® 5331 A one-part acetoxy silicone sealant. Starts to cure (tack-free) in approx. 10 minutes, after which hoses can be attached. Full cure is achieved within 12 hours (at min. 40% atmospheric humidity) refer to product literature. Creates a permanent seal for threaded connections.
- PTFE (Teflon) Thread Tape is a traditional thread sealing method which provides a good seal when applied correctly. However, in some cases if the position or tightness of the Ball Valve is incorrect, it will need to be unscrewed and more tape applied, slowing the assembly process. Additionally, the fittings can sometimes be turned by hand after being installed.
- LOCTITE® 55 Pipe Sealing Cord is a coated multi-filament cord designed as a faster method than Teflon tape to seal threaded fittings. The main advantage is that a component, for example a Ball Valve, could be screwed down then screwed back a turn to suit positioning whilst still maintaining a tight seal. This eliminates the need to remove the entire Ball Valve and apply more tape as with traditional Teflon tape.

Page 3 of 7





#### FITTING

Screw ball valve onto the skin fitting (Thru Hull) using the correct Ball Valve Spanner (available from TRUDESIGN™), or other appropriate tool.

Tighten to a maximum of 16Nm (12ft/lbs).

Check that the final position of the Ball Valve is such that it allows full movement of the handle from the open to closed position, and that it is clear of objects which may cause inadvertent operation.

Note: The connecting threads on each end of the Ball Valves are a parallel thread form. The advantage of parallel threads over tapered is that there is maximum engagement between the mating threads providing a strong and watertight seal. This is also a requirement to meet international marine standards.

Mixing parallel and tapered threads can cause strength and sealing problems as the engagement can frequently be only a few turns

### BALL VALVE SPANNER

| Part # | Description                      |
|--------|----------------------------------|
| 90476  | Spanner Ball Valve 1/2"          |
| 90477  | Spanner Ball Valve 3/4" & 1"     |
| 90478  | Spanner Ball Valve 11/4" & 11/2" |
| 90479  | Spanner Ball Valve 2"            |



#### REPLACEMENT "T" HANDLE

| .Part # | Description  |
|---------|--|
| 91038   | Replacement T handle Small – 25mm,19mm,13mm (1", ¾", ½")     |
| 91040   | Spanner Ball Valve ¾" & 1" – 50mm, 38mm, 32mm (2", 1½", 1½") |



Page 4 of 7



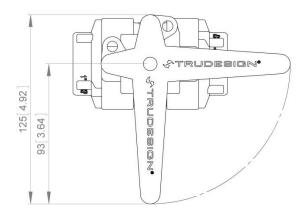


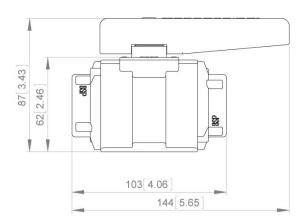
## DIMENSIONS

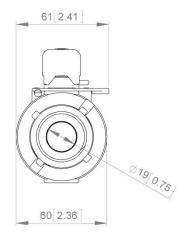
All dimensions nominal.

19mm [¾"] ID ½" BSP, ¾" BSP, 1" BSP

½" NPS, ¾" NPS, 1" NPS

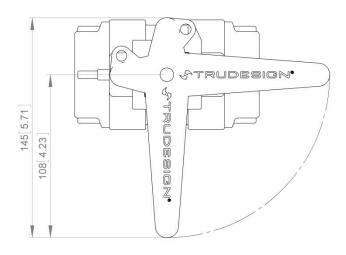


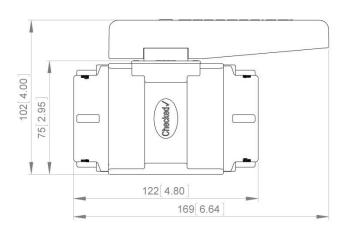


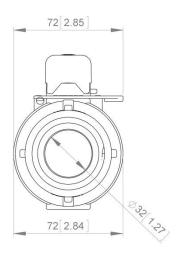




32mm [1¼"] ID 1¼" BSP, 1½" BSP 1¼" NPS, 1½" NPS

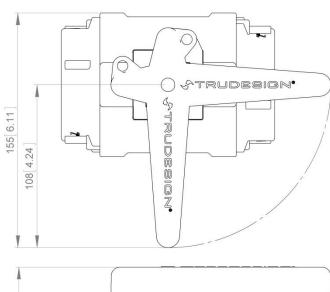


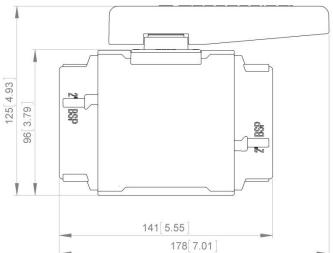


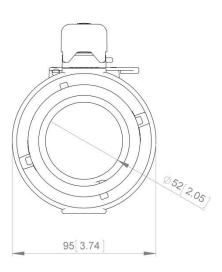




52mm [2"] ID 2" BSP 2" NPS







The information contained in this information sheet is for general information purposes only. The information is provided by TRUDESIGN™ and while we endeavour to keep the information up to date and correct, we make no representations or warranties of any kind, express or implied, about the completeness, accuracy, reliability, suitability or availability. Any reliance you place on such information is therefore strictly at your own risk.

